
Compact Splicing Connectors, 222 Series LEVER-NUTS®



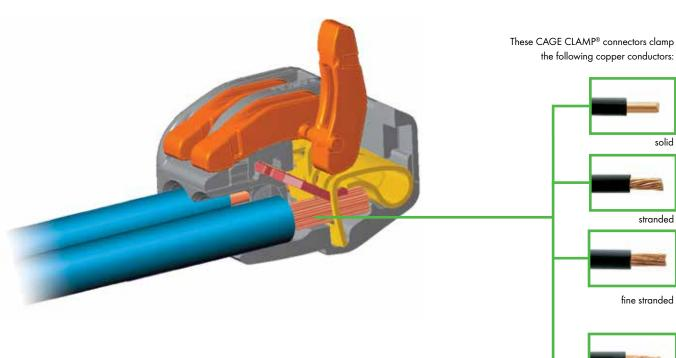





1) Strip Wire


2) Push up lever

3) Insert conductor and push down lever

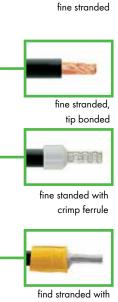




Wiring of flexible conductors in a junction box



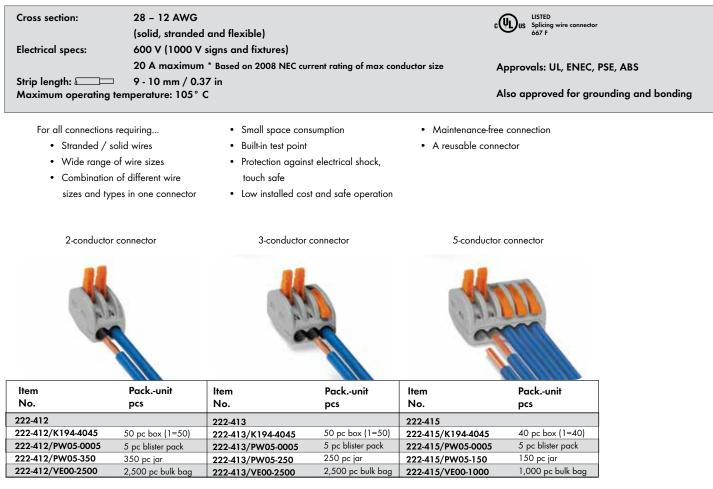
Integrated test port allows for easy testing of connection integrity



solid

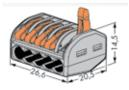
crimped pin terminal

Compact Splicing Connectors, 222 Series LEVER-NUTS®









Accessories	ltem No.	Packunit pcs
Wire cutting and	206-124	1
stripping tool (34-8 AWG)		
Operating tool for Series 222	210-101	1



Operating tool

Wire cutting and stripping tool

Packaging Options





Box



Blister Pack